

Synthetic Railing System



KEY FEATURES:

- Limited Lifetime Warranty
- Quick Installation
- UV Protected
- Impact Resistant

- Virtually Maintenance Free
- Listed with ICC -Report #22-22
- Vibrant White or Desert Tan Color
- Never Needs Painting
- Tri-Layered Composite Technology

The unique combination of materials and system design makes QuickRail[™] one of the most technologically advanced rail systems on the market. QuickRail[™] is virtually maintenance free! QuickRail[™]'s unique Tri-Layered Composite formula gives you qualities no other railing system can offer. It provides thicker walls, greater stiffness and

rigidity with less weight, and is ideal for harsh outdoor weather conditions. It will not decay, warp, fade, chip, splinter or rust. Like all our products, QuickRail[™] is built to a higher standard...our own. It reflects the Pacific Columns vision of quality, ease of installation and value that we expect as consumers ourselves.

Tri-Layered Composite Technology

QuickRailTM utilizes Tri-Layered Composite Technology – a unique, patented manufacturing process that provides greater strength than standard PVC railing systems – yet is lighter in weight. Additionally, it is more resilient and withstands greater impact than standard PVC products. It provides thicker walls with less weight.



Quick Installation

QuickRail[™] is designed for easy installation. The only tools needed are a tape measure, hacksaw, drill or screwdriver and level.

All Components in One Box

QuickRailTM Kits are packaged with all components in a single box. Each kit box includes the top rail, bottom rail, spindles, crush block, brackets, and coated screws.

No Painting Required

QuickRail[™] comes in two colors: Vibrant White and Desert Tan and it never needs to be painted. A special ingredient, Titanium Dioxide, protects QuickRail[™] from UV rays and ensures color retention.

Ouick Rail 1.800.294.1098 Synthetic Railing System

Easy Planning Steps

All Kits Include: Top Rail, Bottom Rail, Spindles, Crush Block, Brackets and Screws. Posts and other accessories sold separately.

QuickRail[™] Kits and Accessories are designed to fit together beautifully and easily creating a complete railing system. Follow these Easy Planning Steps to determine which QuickRail[™] Kits and Accessories you will need to complete your project. Whether your project is large or small, you will immediately enjoy the benefits of this beautiful and virtually maintenance free system.

STEP I: Choose a Color		ST	EP 5: C	hoos	e Rail H	Height &	& Length(s)				
	1	Fo	our Rail	Lengt	hs are a	available	: 36" and 4 : 6', 8', 10 /ailable: 6',	and				
Vibrant White	Desert Tan				-		Number of					
TEP 2: Choose a Top Rail Styl	e				5	0	nt you've cl e your proje		n, calcula	ate ho	w mar	ıy
Deluxe Top Rail												
		Rail™ Str			D. I. (QuickRa (accomo				of slope	2)
	Produ (Deluxo Flat Ha Rail	or Rail nd Height	Style	# Spindles	Bracket Style	Actual Rail Length	Product (Deluxe or Flat Hand	Hand Rail	Spindle	н т	Bracket	Actual Rail Length
Flat Top Rail	6' Rail 6' Rail 6' Rail	Kit 36" Kit 36" Kit 36"	Colonial Square Colonial	13 14	Straight Straight Curved	72" 70 ½"	Rail) 6' Rail Kit 6' Rail Kit 6' Rail Kit	36"			Sloped Sloped Sloped	78" 78" 78"
	6' Rail 6' Rail 6' Rail	Kit 42"	Square Square Square	3 3 3	Curved Straight Curved		8' Rail Kit 8' Rail Kit 8' Rail Kit	36" 36"	Colonial Square	15 15	Sloped Sloped	102" 102"
TEP 3: Choose a vindle Style	8' Rail 8' Rail 8' Rail 8' Rail	Kit 36"	Colonial Square Colonial	19 17 19	Straight Straight Curved		10' Rail Ki 10' Rail Ki	t 36" t 36"	Colonial Square	19 19	Sloped Sloped	126"
	8' Rail	Kit 36"	Square	17	Curved	96"	10' Rail Ki Note: Color	-			Sloped aced 3 1/8	
	IV Rai	Kit 42" Kit 36" Kit 36" Kit 36"	Square Square Colonial Square Colonial Square	22	Straight Curved Straight Straight Curved Curved	96" 117 ³ /4" 120" 117 ³ /4"			-	1	1	
	10' Rai 10' Rai	Kit 42"	Square Square Colonial	22 22 29	Straight Curved Straight	120"	Ŵ		14			e.
Straight Flat Straight Deluxe Cur ket Bracket Bracket	12' Rai	Kit 36" Kit 36"	Square Colonial Square	26	Straight Curved Curved	44" 4 "		-	E	1		2
n Deluxe (Use with Flat Top (Use with Del Rail) Rail or Bottom Rail) Top Rail)	uxe (Use with Flat Top Rail or Bottom Rail)	Kit 42"	Square Square	26 26	Straight Curved			E		83		
	Round Column pplications	quare Spindle Spindles are	s are spaced spaced 3 1/	l 4" apa 8" apar	rt. 		185	E	1.0		2	
	N NOT Kit O	ote: 10' and be attached or Post Slee NLY be atta onstruction	d directly t eves. 10' a ched direc	o the 4 nd 12' tly to 1	l" Comple Rail Kits sl he suppoi	ete Post hould rting		21		1	d	
		e: Always c ts in your a							L.		100	No.

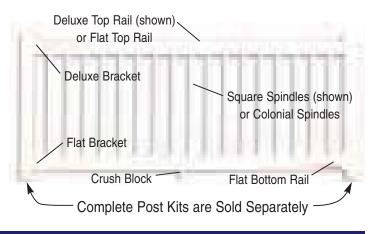
For Stair Applications



All Standard Kits Include:

- Top Rail
- Bottom Rail Posts and other
- Spindles
- **Crush Block**
- Brackets
- Screws





STEP 7: Determine Type & Quantity of Posts Needed

accessories

sold separately.

Determine how many Posts you will need. These are not included in the prepackaged QuickRail™ Kits and must be purchased separately.

Complete Post Kit

Kit Includes: Post with

structural post mount

- · Hardware for wood and masonry applications
- Taper Cap
- Post Kit Base



Dimensions 4" x 4







Use as a sleeve over existing structural support.

Outside Dimensions	Inside Dimension	Available Heights
4" x 4"	3 %" x 3 %"	38", 44", 48",
		60", 8', 9'
5" x 5"	4 %" x 4 %"	38", 44",
		8', 9'

Post Wrap

Use a snap-together Post Wrap to surround existing posts.

Outside Dimensions	Possible Inside Dimensions	Post it will	Largest Round Post it will Surround
4"x4"x10'		4"	4 ½"
6"x6"x10'	5 1⁄8" - 6"	6"	6 ½"

Vibrant White Color - UV Protected

5" TRIM KIT for QuickPost-LTF

Limited Lifetime Warranty

(top & bottom)



Can Be Trimmed

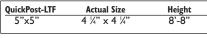
sold separately

Kit Includes: (2) Trim Pieces

Post Wrap Trim Kits

Use snap-together Trim Kits with Post Wraps.

JUICK LIFETIME FINISH





Caps and Bases are available in 4" and 5".

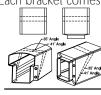
	Actual	Height
	4" Ball	4 %"
	5" Ball	5 ¹ 3/16"
	4" Taper	I %"
	5" Taper	I ¼"
Ball Cap Taper Cap Gothic Cap		
	4" Gothic	7 ¾"
	5" Gothic	9 '1/16"
	4" New England Cap	I '%"
	5" New England Cap	2 1/16"
New England New England		
Cap Base	4" New England Base	1 %6"
Sup Base	5" New England Base	1 %"

Porch	Post

- Lifetime Finish -**Never Needs Painting**
- 5" x 5" x 8'-8"(actual size 4 I/4") • Precise Colonial Detail
- Virtually Maintenance Free
- Mounting Plates & Screws Included
- Load Bearing Capacity: 2,500 lbs.
- **Structural Metal Insert**

STEP 9: Choose Type & Quantity of Multi-Angle Brackets Needed

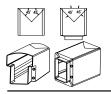
Multi-Angle Brackets are available in the Deluxe and Flat Styles. They can be used for 22.5° and 45° angle applications and also for extended stair slope applications that range from 35° - 41°. These brackets must be trimmed in the field for the desired applications. Each bracket comes with (4) 4" screws



35°-41° Stair Application

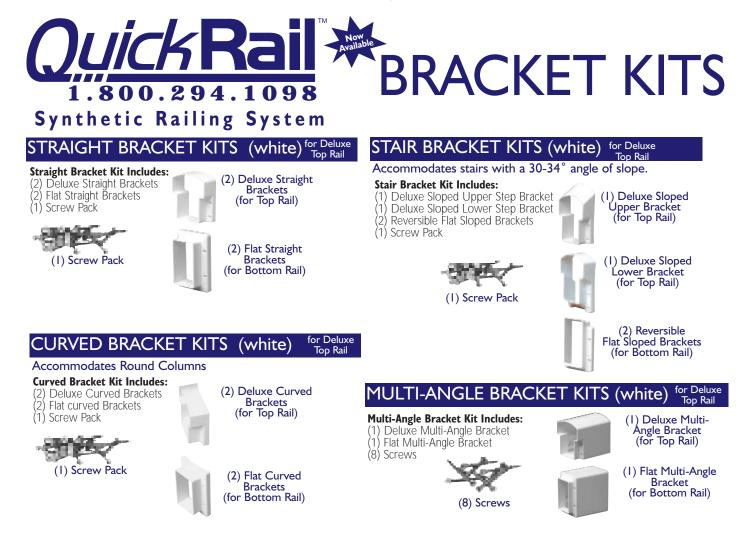






45° Corner Application

Note: It is necessary to have a 5" mounting surface when mounting a 45° bracket that is not a corner mount. (A 5" post sleeve can be used.)



QUICKRAIL™ EASY INSTALLATION STEPS



Step 1



Step 5



Step 2







Step 8b

Measure Opening Step I:

- Step 2: Mark and Cut Bottom Rail to Length
- **Step 3: Mark and Cut Top Rail to Length**
- **Step 4: Cut and Insert Crush Block**
- Step 5: Attach Bottom Rail with Mounting **Brackets (pre-drill)**
- **Step 6:** Insert Spindles
- **Step 7: Place Top Rail over Spindles and attach** with Mounting Brackets (pre-drill)
- Step 8: Level Spindles and Insert Locking Screws (pre-drill)

Step 8a

vative synthetic porch posts: QuickPost-LTF (Lifetime Finish) and DuraPoly Post-(Paintable Finish). The crisp colonial detail and affordable pricing of our new posts is unparalleled in the industry.

The NEW QuickPost-LTF is available in a vibrant white vinyl finish that is UV protected and never needs to be painted. It perfectly complements our QuickRail[™] – synthetic railing system. The

Pacific is pleased to introduce two NEW inno- DuraPoly Post is a synthetic post that will never rot or decay and can be painted to match your project.

> Our new posts are available in size 5" x 5" x 8'-8" (actual 4 1/4" width), have a structural metal insert (load capacity 2,500 lbs.) and have a limited lifetime warranty.

Each post includes (2) mounting plates and (8) screws. Trim Kits are available and sold separately.

1.800.294.1098

STRIM KIT for QuickPost-LTF sold separately Kit Includes: (2) Trim Pieces (top & bottom)	 Lifetime Finish - Never Needs Painting 5" x 5" x 8'-8" (actual size 4 1/4") Precise Colonial Detail Virtually Maintenance Free Mounting Plates & Screws Included Load Bearing Capacity: 2,500 lbs. 	 Structural Metal Insert Can Be Trimmed Vibrant White Color - UV Protected Limited Lifetime Warranty Can Be Used With the QuickRail[™] Synthetic Rail System Trim Kit Available (sold separately)
DURAPOLYPOST PAINTABLE FINISH S" TRIM KIT for DuraPoly Post sold separately Kit Includes: (2) Trim Pieces (top & bottom) (4) Screws	 Paintable Finish - Protect with Latex Paint 5" x 5" x 8'-8" (actual size 4 1/4") Precise Colonial Detail Virtually Maintenance Free Mounting Plates & Screws Included 	 Load Bearing Capacity: 2,500 lbs. Structural Metal Insert Can Be Trimmed Limited Lifetime Warranty Trim Kit Available (sold separately)

Each Post Includes: (I) Post (2) Mounting Plates (8) Screws



MOUNTING PLATE